

# **AIS Insight Report**

2020 | 6<sup>th</sup> Issue | May Data



### **TABLE OF CONTENTS**

Bankruptcy Statistics Snapshot	2
Bankruptcy Filings by Region - Charts	3
Bankruptcy Filings by Court – Table	4



**BANKRUPTCY EVENT TRACKING** is driven by the latest bankruptcy technology, automating docket review processes and serving as a practical alternative to other products in the market.

- Notifies clients of bankruptcy filings
- Monitors case dockets
- Pushes critical docket activities into client-customized work queues so the appropriate personnel can take immediate action
- Ability to conduct case searches and view court documents



### AIS Insight is a

proprietary report created by
AIS using data derived solely
from information obtained from
the Federal Bankruptcy Court
System and the latest in
bankruptcy analytical tools.

### AIS

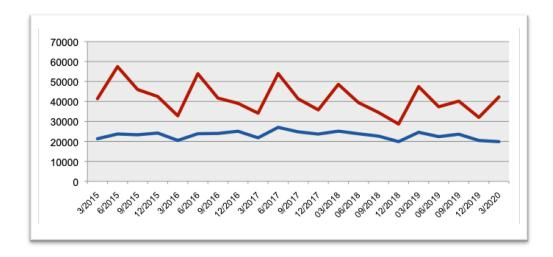
Driving Business Process Performance.
<a href="https://www.americaninfosource.com">www.americaninfosource.com</a>
877.247.7253 • Houston, Texas



#### **BANKRUPTCY STATISTICS SNAPSHOT**

May 2020

Total Bankruptcies Filed	39,961	Total Bankruptcies Filed last 12 months	685,574
Chapter 13	8,514	Total Bankruptcies Filed prev. Month	38,439
Chapter 7	30,617	Total Bankruptcies Filed prev. Year (same month)	68,829
Increase from Previous Month	3.96%	Increased Bankruptcies from prev. Month Total	1,522
Increase from Previous Year (same month)	-41.94%	Increased Bankruptcies from prev. Year Total (same month)	-28,868



#### **About this chart**

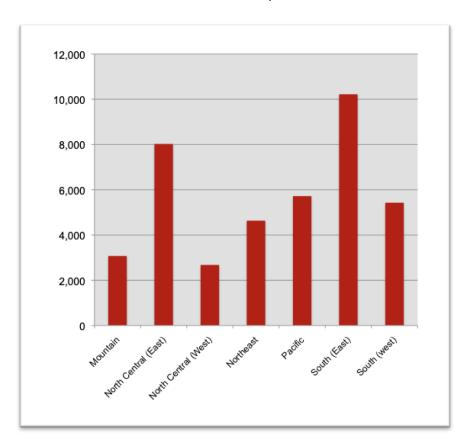
This chart shows Ch7 & Ch13
bankruptcies filed over a
five-year period

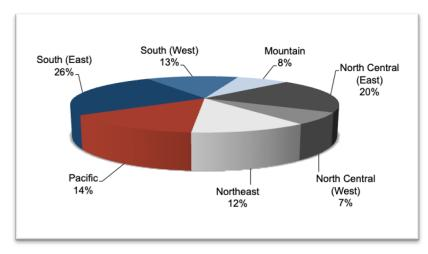
Source: AIS Internal Statistics



#### **BANKRUPTCY FILINGS BY REGION**

For Bankruptcies Filed Between 05/1/2020 and 05/31/2020





#### **About these charts**

REGION	STATES
Mountain	Arizona, Colorado, Idaho, Montana, New Mexico, Utah, Wyoming
North Central (East)	Illinois, Indiana, Michigan, Ohio, Wisconsin
North Central (West)	Iowa, Kansas, Minnesota, Missouri, Nebraska, North Dakota, South Dakota
Northeast	Connecticut, Delaware, Maine, Massachusetts, New Hampshire, New Jersey, New York, Pennsylvania, Rhode Island, Vermont
Pacific	Alaska, California, Hawaii, Guam, Nevada, Oregon, Washington
South (East)	District of Columbia, Florida, Georgia, Kentucky, Maryland, North Carolina, Puerto Rico, South Carolina, Tennessee, Virgin Islands, Virginia, West Virginia
South (West)	Alabama, Arkansas, Louisiana, Mississippi, Oklahoma, Texas



For Bankruptcies Filed Between 05/1/2020 and 05/31/2020

COURT	CH 7	CH 11	CH 12	CH 13	TOTAL
DISTRICT OF ALASKA	22			4	26
MIDDLE DISTRICT OF ALABAMA	116			221	337
NORTHERN DISTRICT OF ALABAMA	453			235	689
SOUTHERN DISTRICT OF ALABAMA	107	2		124	233
EASTERN DISTRICT OF ARKANSAS	231			127	358
WESTERN DISTRICT OF ARKANSAS	146			68	214
DISTRICT OF ARIZONA	1,007	4		119	1,130
CENTRAL DISTRICT OF CALIFORNIA	1,880	17		176	2,073
EASTERN DISTRICT OF CALIFORNIA	761	5		109	875
NORTHERN DISTRICT OF CALIFORNIA	305	6		92	403
SOUTHERN DISTRICT OF CALIFORNIA	452			61	513
DISTRICT OF COLORADO	614	5		113	732
DISTRICT OF CONNECTICUT	287			28	315
DISTRICT OF WASHINGTON, D.C.	30	2		3	35
DISTRICT OF DELAWARE	109	247		29	385
MIDDLE DISTRICT OF FLORIDA	1,333	14		221	1,568
NORTHERN DISTRICT OF FLORIDA	142			20	162
SOUTHERN DISTRICT OF FLORIDA	697	22	1	324	1,044
MIDDLE DISTRICT OF GEORGIA	142	1	6	175	324
NORTHERN DISTRICT OF GEORGIA	782	4		386	1,172



For Bankruptcies Filed Between 05/1/2020 and 05/31/2020

COURT	CH 7	CH 11	CH 12	CH 13	TOTAL
SOUTHERN DISTRICT OF GEORGIA	92		1	158	251
DISTRICT OF GUAM	2				2
DISTRICT OF HAWAII	88	2		22	112
NORTHERN DISTRICT OF IOWA	122		1	6	129
SOUTHERN DISTRICT OF IOWA	211			17	228
DISTRICT OF IDAHO	211	1		19	231
CENTRAL DISTRICT OF ILLINOIS	225			42	267
NORTHERN DISTRICT OF ILLINOIS	1,311	6		349	1,666
SOUTHERN DISTRICT OF ILLINOIS	129			41	170
NORTHERN DISTRICT OF INDIANA	434	3		94	531
SOUTHERN DISTRICT OF INDIANA	656	1		189	846
DISTRICT OF KANSAS	192	2	3	68	265
EASTERN DISTRICT OF KENTUCKY	331	1		94	426
WESTERN DISTRICT OF KENTUCKY	283			110	393
EASTERN DISTRICT OF LOUISIANA	82	2		49	133
MIDDLE DISTRICT OF LOUISIANA	51			9	60
WESTERN DISTRICT OF LOUISIANA	121	2		178	301
DISTRICT OF MASSACHUSETTS	270	5		33	308
DISTRICT OF MARYLAND	689	5		114	808
DISTRICT OF MAINE	91	3		10	104



For Bankruptcies Filed Between 05/1/2020 and 05/31/2020

COURT	CH 7	CH 11	CH 12	CH 13	TOTAL
EASTERN DISTRICT OF MICHIGAN	926	1		155	1,082
WESTERN DISTRICT OF MICHIGAN	249	1	1	41	292
DISTRICT OF MINNESOTA	545	1	1	90	637
EASTERN DISTRICT OF MISSOURI	453	1	3	131	588
WESTERN DISTRICT OF MISSOURI	279	3		99	381
NORTHERN DISTRICT OF MISSISSIPPI	131	1	1	92	225
SOUTHERN DISTRICT OF MISSISSIPPI	236			92	328
DISTRICT OF MONTANA	82			8	90
EASTERN DISTRICT OF NORTH CAROLINA	142	6		180	328
MIDDLE DISTRICT OF NORTH CAROLINA	101	2		61	164
WESTERN DISTRICT OF NORTH CAROLINA	116			64	180
DISTRICT OF NORTH DAKOTA	60		1	2	63
DISTRICT OF NEBRASKA	231		4	54	289
DISTRICT OF NEW HAMPSHIRE	65			11	76
DISTRICT OF NEW JERSEY	787	6		191	984
DISTRICT OF NEW MEXICO	164			22	186
DISTRICT OF NEVADA	492	9		44	545
EASTERN DISTRICT OF NEW YORK	395	3		21	419
NORTHERN DISTRICT OF NEW YORK	283	1		42	326
SOUTHERN DISTRICT OF NEW YORK	276	126		15	417



For Bankruptcies Filed Between 05/1/2020 and 05/31/2020

COURT	CH 7	CH 11	CH 12	CH 13	TOTAL
WESTERN DISTRICT OF NEW YORK	166			22	188
NORTHERN DISTRICT OF OHIO	1,130	2		130	1,262
SOUTHERN DISTRICT OF OHIO	820			176	996
EASTERN DISTRICT OF OKLAHOMA	111			4	115
NORTHERN DISTRICT OF OKLAHOMA	171			12	183
WESTERN DISTRICT OF OKLAHOMA	286	1		47	334
DISTRICT OF OREGON	424			78	502
EASTERN DISTRICT OF PENNSYLVANIA	203	2		90	295
MIDDLE DISTRICT OF PENNSYLVANIA	207			54	261
WESTERN DISTRICT OF PENNSYLVANIA	315	4		101	420
DISTRICT OF PUERTO RICO	170	1	1	194	366
DISTRICT OF RHODE ISLAND	82			11	93
DISTRICT OF SOUTH CAROLINA	184	2		165	351
DISTRICT OF SOUTH DAKOTA	88	2	3	4	97
EASTERN DISTRICT OF TENNESSEE	433	1		147	581
MIDDLE DISTRICT OF TENNESSEE	259	6		107	372
WESTERN DISTRICT OF TENNESSEE	152			204	356
EASTERN DISTRICT OF TEXAS	210	3		80	293
NORTHERN DISTRICT OF TEXAS	432	34	3	162	631
SOUTHERN DISTRICT OF TEXAS	315	100		141	556



For Bankruptcies Filed Between 05/1/2020 and 05/31/2020

COURT	CH 7	CH 11	CH 12	CH 13	TOTAL
WESTERN DISTRICT OF TEXAS	333	11		94	438
DISTRICT OF UTAH	464	3		180	647
EASTERN DISTRICT OF VIRGINIA	604	53		232	889
WESTERN DISTRICT OF VIRGINIA	171			77	248
DISTRICT OF THE VIRGIN ISLANDS					
DISTRICT OF VERMONT	32		2	8	42
EASTERN DISTRICT OF WASHINGTON	159	1		39	199
WESTERN DISTRICT OF WASHINGTON	396	3		69	468
EASTERN DISTRICT OF WISCONSIN	512			150	662
WESTERN DISTRICT OF WISCONSIN	215	2	3	29	249
NORTHERN DISTRICT OF WEST VIRGINIA	67			8	75
SOUTHERN DISTRICT OF WEST VIRGINIA	114	2		11	127
DISTRICT OF WYOMING	55			1	56



## 2020 AIS Insight

AIS is a global process and software engineering company committed to delivering high-quality solutions, on time and at a great value. We offer strategic sourcing alternatives to help organizations manage economic uncertainties, regulatory pressures and market difficulties. Utilizing our industry and operations expertise, we provide a complete suite of services across a variety of business processes and platforms. We specialize in identifying waste and inefficiency in existing programs and utilize a lean approach to reengineer processes and deploy technology to improve performance and controls while reducing costs. Our core competencies include: Data & Predictive Analytics, Software & Technology, Account Services, Legal Support Services and Business Process Services. Banks, credit card issuers, auto and mortgage financers, healthcare and telecom all rely on AIS for guidance.

#### **Contact Information**

Product Sales: <a href="mailto:contactnow@americaninfosource.com">contactnow@americaninfosource.com</a>

AIS InSight Feedback: <a href="mailto:insight@americaninfosource.com">insight@americaninfosource.com</a>

Email <u>contactnow@americaninfosource.com</u> today to inquire about our bankruptcy, estates and debt settlement solutions.

Back to Page 1

All rights reserved. AIS LP warrants that it employs all reasonable endeavours to ensure that the supplied statistical reports are substantially complete and free of errors or defects. The user acknowledges that all information contained herein is derived from public record data and from time to time, errors may occur. AIS InSight is a proprietary analytical report produced monthly by AIS. The supplied information will not be disclosed, recompiled, sold or traded, in whole or in part, to third parties unless prior written consent is obtained. AIS LP assumes no responsibility or liability for any decisions made as a result of using this report.