

# **AIS Insight Report**

2020 | 8<sup>th</sup> Issue | July Data



### **TABLE OF CONTENTS**

Bankruptcy Statistics Snapshot	2
Bankruptcy Filings by Region - Charts	3
Bankruptcy Filings by Court – Table	4



**BANKRUPTCY EVENT TRACKING** is driven by the latest bankruptcy technology, automating docket review processes and serving as a practical alternative to other products in the market.

- Notifies clients of bankruptcy filings
- Monitors case dockets
- Pushes critical docket activities into client-customized work queues so the appropriate personnel can take immediate action
- Ability to conduct case searches and view court documents



### AIS Insight is a

proprietary report created by
AIS using data derived solely
from information obtained from
the Federal Bankruptcy Court
System and the latest in
bankruptcy analytical tools.

### AIS

Driving Business Process Performance.
<a href="https://www.americaninfosource.com">www.americaninfosource.com</a>
877.247.7253 • Houston, Texas

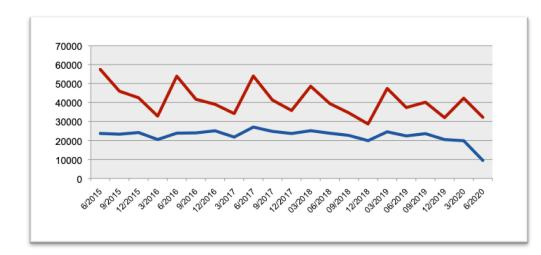
AIS InSight | June2020 Pg. 1



#### **BANKRUPTCY STATISTICS SNAPSHOT**

July 2020

Total Bankruptcies Filed	42,839	Total Bankruptcies Filed last 12 months	645,473
Chapter 13	10,166	Total Bankruptcies Filed Prev. Month	42,420
Chapter 7	31,862	Total Bankruptcies Filed Prev. Year (same month)	64,320
Increase from Previous Month	0.99%	Increased Bankruptcies from Prev. Month Total	419
Increase from Previous Year (same month)	-33.40%	Increased Bankruptcies from prev. Year Total (same month)	-21,481



#### **About this chart**

This chart shows Ch7 & Ch13
bankruptcies filed over a
five-year period

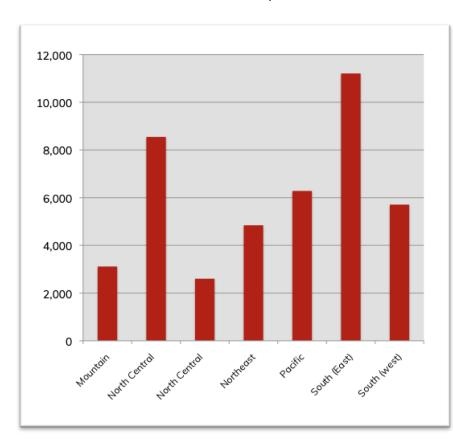
Source: AIS Internal Statistics

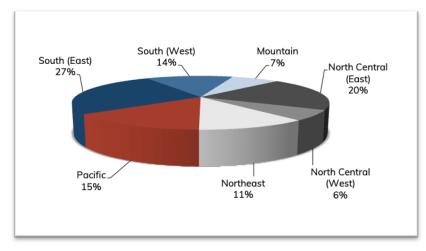
AIS InSight | July 2020 Pg. 2



#### **BANKRUPTCY FILINGS BY REGION**

For Bankruptcies Filed Between 07/1/2020 and 07/31/2020





#### **About these charts**

REGION	STATES
Mountain	Arizona, Colorado, Idaho, Montana, New Mexico, Utah, Wyoming
North Central (East)	Illinois, Indiana, Michigan, Ohio, Wisconsin
North Central (West)	Iowa, Kansas, Minnesota, Missouri, Nebraska, North Dakota, South Dakota
Northeast	Connecticut, Delaware, Maine, Massachusetts, New Hampshire, New Jersey, New York, Pennsylvania, Rhode Island, Vermont
Pacific	Alaska, California, Hawaii, Guam, Nevada, Oregon, Washington
South (East)	District of Columbia, Florida, Georgia, Kentucky, Maryland, North Carolina, Puerto Rico, South Carolina, Tennessee, Virgin Islands, Virginia, West Virginia
South (West)	Alabama, Arkansas, Louisiana, Mississippi, Oklahoma, Texas

AIS InSight | July 2020 Pg. 3



For Bankruptcies Filed Between 07/1/2020 and 07/31/2020

COURT	CH 7	CH 11	CH 12	CH 13	TOTAL
DISTRICT OF ALASKA	26			3	29
MIDDLE DISTRICT OF ALABAMA	115	2	2	300	419
NORTHERN DISTRICT OF ALABAMA	434	13		260	707
SOUTHERN DISTRICT OF ALABAMA	71			153	224
EASTERN DISTRICT OF ARKANSAS	202	2	2	145	351
WESTERN DISTRICT OF ARKANSAS	112		1	79	192
DISTRICT OF ARIZONA	989	8	1	137	1,135
CENTRAL DISTRICT OF CALIFORNIA	2,127	23		255	2,405
EASTERN DISTRICT OF CALIFORNIA	734	9	1	114	858
NORTHERN DISTRICT OF CALIFORNIA	372	12		114	498
SOUTHERN DISTRICT OF CALIFORNIA	472	2		47	521
DISTRICT OF COLORADO	558	7		131	696
DISTRICT OF CONNECTICUT	277			24	301
DISTRICT OF WASHINGTON, D.C.	33	3		1	37
DISTRICT OF DELAWARE	68	53		21	142
MIDDLE DISTRICT OF FLORIDA	1,406	14	1	260	1,681
NORTHERN DISTRICT OF FLORIDA	131	2	1	10	144
SOUTHERN DISTRICT OF FLORIDA	835	16		328	1,179
MIDDLE DISTRICT OF GEORGIA	159	1	1	212	373
NORTHERN DISTRICT OF GEORGIA	793	9		494	1,296



For Bankruptcies Filed Between 07/1/2020 and 07/31/2020

COURT	CH 7	CH 11	CH 12	CH 13	TOTAL
SOUTHERN DISTRICT OF GEORGIA	68	1		176	245
DISTRICT OF GUAM	10				10
DISTRICT OF HAWAII	106			33	139
NORTHERN DISTRICT OF IOWA	114		2	10	126
SOUTHERN DISTRICT OF IOWA	180		1	21	202
DISTRICT OF IDAHO	226	2	2	23	253
CENTRAL DISTRICT OF ILLINOIS	236	1	1	42	280
NORTHERN DISTRICT OF ILLINOIS	1,475	3		403	1,881
SOUTHERN DISTRICT OF ILLINOIS	142			40	182
NORTHERN DISTRICT OF INDIANA	517			104	621
SOUTHERN DISTRICT OF INDIANA	676	4		205	885
DISTRICT OF KANSAS	239		5	132	376
EASTERN DISTRICT OF KENTUCKY	334	5	1	111	451
WESTERN DISTRICT OF KENTUCKY	275	4		159	438
EASTERN DISTRICT OF LOUISIANA	111	3		82	196
MIDDLE DISTRICT OF LOUISIANA	44	3		11	58
WESTERN DISTRICT OF LOUISIANA	103	1		186	290
DISTRICT OF MASSACHUSETTS	272	4		61	337
DISTRICT OF MARYLAND	617	1	1	121	740
DISTRICT OF MAINE	76	1		7	84



For Bankruptcies Filed Between 07/1/2020 and 07/31/2020

COURT	CH 7	CH 11	CH 12	CH 13	TOTAL
EASTERN DISTRICT OF MICHIGAN	1,121	8	1	192	1,322
WESTERN DISTRICT OF MICHIGAN	256			40	296
DISTRICT OF MINNESOTA	448	4	2	80	534
EASTERN DISTRICT OF MISSOURI	424	6		152	582
WESTERN DISTRICT OF MISSOURI	293	1		118	412
NORTHERN DISTRICT OF MISSISSIPPI	127	3		104	234
SOUTHERN DISTRICT OF MISSISSIPPI	283	3		106	392
DISTRICT OF MONTANA	51	1	1	5	58
EASTERN DISTRICT OF NORTH CAROLINA	162	2		163	327
MIDDLE DISTRICT OF NORTH CAROLINA	97			110	207
WESTERN DISTRICT OF NORTH CAROLINA	110	4		57	171
DISTRICT OF NORTH DAKOTA	40			7	47
DISTRICT OF NEBRASKA	211		2	43	256
DISTRICT OF NEW HAMPSHIRE	69			3	72
DISTRICT OF NEW JERSEY	826	23	1	210	1,060
DISTRICT OF NEW MEXICO	189	2	1	26	218
DISTRICT OF NEVADA	632	2		52	686
EASTERN DISTRICT OF NEW YORK	497	16		40	553
NORTHERN DISTRICT OF NEW YORK	340	1	1	72	414
SOUTHERN DISTRICT OF NEW YORK	338	69		31	438



For Bankruptcies Filed Between 07/1/2020 and 07/31/2020

COURT	CH 7	CH 11	CH 12	CH 13	TOTAL
WESTERN DISTRICT OF NEW YORK	196	2		34	232
NORTHERN DISTRICT OF OHIO	968	2		126	1,096
SOUTHERN DISTRICT OF OHIO	763	28		183	974
EASTERN DISTRICT OF OKLAHOMA	95			6	101
NORTHERN DISTRICT OF OKLAHOMA	151	1		15	167
WESTERN DISTRICT OF OKLAHOMA	295	1	6	52	354
DISTRICT OF OREGON	404	1		87	492
EASTERN DISTRICT OF PENNSYLVANIA	270	2		95	367
MIDDLE DISTRICT OF PENNSYLVANIA	222	8		81	311
WESTERN DISTRICT OF PENNSYLVANIA	292	1		99	392
DISTRICT OF PUERTO RICO	212	2		208	422
DISTRICT OF RHODE ISLAND	102			14	116
DISTRICT OF SOUTH CAROLINA	172	3	3	191	369
DISTRICT OF SOUTH DAKOTA	59		1	8	68
EASTERN DISTRICT OF TENNESSEE	356	3		190	549
MIDDLE DISTRICT OF TENNESSEE	258	7		144	409
WESTERN DISTRICT OF TENNESSEE	174	1		354	529
EASTERN DISTRICT OF TEXAS	196	3		113	312
NORTHERN DISTRICT OF TEXAS	393	26		190	609
SOUTHERN DISTRICT OF TEXAS	321	156		169	646



For Bankruptcies Filed Between 07/1/2020 and 07/31/2020

COURT	CH 7	CH 11	CH 12	CH 13	TOTAL
WESTERN DISTRICT OF TEXAS	338	7		113	458
DISTRICT OF UTAH	515	1		175	691
EASTERN DISTRICT OF VIRGINIA	802	69		273	1,144
WESTERN DISTRICT OF VIRGINIA	217	1		101	319
DISTRICT OF THE VIRGIN ISLANDS	1				1
DISTRICT OF VERMONT	22		3		25
EASTERN DISTRICT OF WASHINGTON	143	1	1	37	182
WESTERN DISTRICT OF WASHINGTON	374	7		82	463
EASTERN DISTRICT OF WISCONSIN	531	2	8	205	746
WESTERN DISTRICT OF WISCONSIN	218	2	3	43	266
NORTHERN DISTRICT OF WEST VIRGINIA	55			9	64
SOUTHERN DISTRICT OF WEST VIRGINIA	99	3		12	114
DISTRICT OF WYOMING	53	4		6	63

AIS InSight | July 2020



## 2020 AIS Insight

AIS is a global process and software engineering company committed to delivering high-quality solutions, on time and at a great value. We offer strategic sourcing alternatives to help organizations manage economic uncertainties, regulatory pressures and market difficulties. Utilizing our industry and operations expertise, we provide a complete suite of services across a variety of business processes and platforms. We specialize in identifying waste and inefficiency in existing programs and utilize a lean approach to reengineer processes and deploy technology to improve performance and controls while reducing costs. Our core competencies include: Data & Predictive Analytics, Software & Technology, Account Services, Legal Support Services and Business Process Services. Banks, credit card issuers, auto and mortgage financers, healthcare and telecom all rely on AIS for guidance.

#### **Contact Information**

Product Sales: <a href="mailto:contactnow@americaninfosource.com">contactnow@americaninfosource.com</a>

AIS InSight Feedback: <a href="mailto:insight@americaninfosource.com">insight@americaninfosource.com</a>

Email <u>contactnow@americaninfosource.com</u> today to inquire about our bankruptcy, estates and debt settlement solutions.

Back to Page 1

All rights reserved. AIS LP warrants that it employs all reasonable endeavours to ensure that the supplied statistical reports are substantially complete and free of errors or defects. The user acknowledges that all information contained herein is derived from public record data and from time to time, errors may occur. AIS InSight is a proprietary analytical report produced monthly by AIS. The supplied information will not be disclosed, recompiled, sold or traded, in whole or in part, to third parties unless prior written consent is obtained. AIS LP assumes no responsibility or liability for any decisions made as a result of using this report.

AIS InSight | July 2020 Pg. 9