

TABLE OF CONTENTS

BANKRUPTCY STATISTICS SNAPSHOT 1

BANKRUPTCY FILINGS BY REGION - CHARTS 2

BANKRUPTCY FILINGS BY COURT - TABLE 3-7

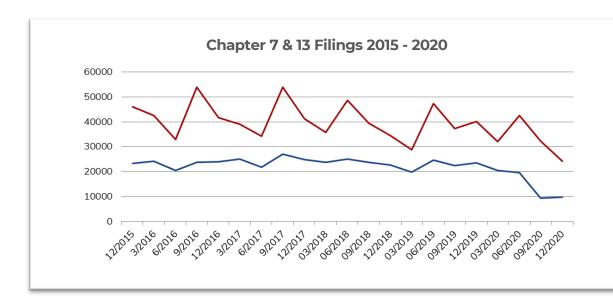
PRODUCT SPOTLIGHT BANKRUPTCY EVENT TRACKING is driven by the latest bankruptcy technology, automating docket review processes and serving as a practical alternative to other products in the market. Our proprietary system notifies clients of bankruptcy filings, monitors case dockets and pushes critical activities into client-customized work queues to take immediate action.

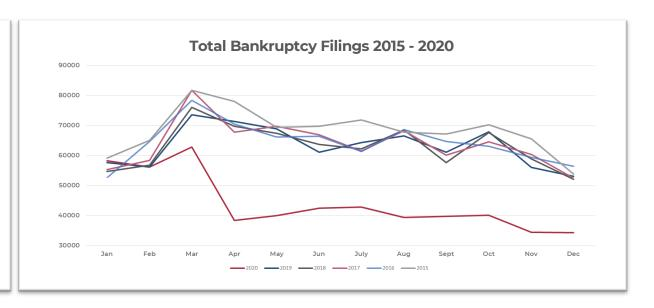
BANKRUPTCY STATISTICS SNAPSHOT



For Bankruptcies Filed Between 12/01/2020 and 12/31/2020

Total Bankruptcies Filed	34,298	Total Bankruptcies Filed last 12 months	529,085
Chapter 13	9,705	Total Bankruptcies Filed Prev. Month	34,479
Chapter 7	24,111	Total Bankruptcies Filed Prev. Year (same month)	53,042
Chapter 11	425	Increased Bankruptcies from Prev. Month Total	-181 (-0.52%)
Chapter 11, Subchapter V	149	Increased Bankruptcies from Prev. Year Total (same month)	-18,744 (-35.34%)

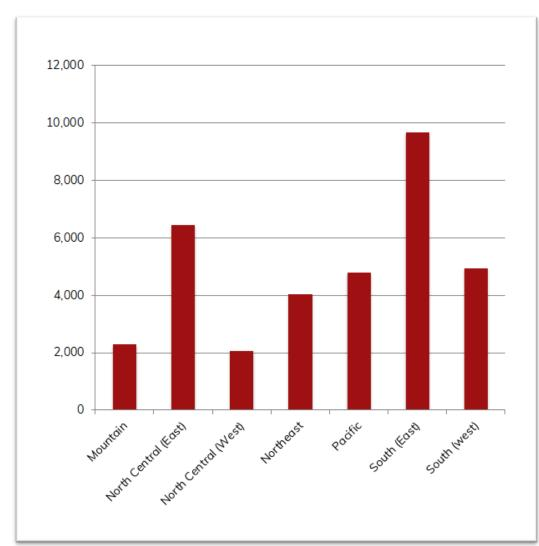


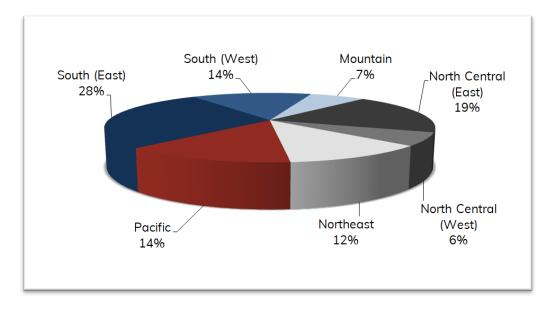


BANKRUPTCY FILINGS BY REGION



For Bankruptcies Filed Between 12/01/2020 and 12/31/2020





REGION	STATES
Mountain	Arizona, Colorado, Idaho, Montana, New Mexico, Utah, Wyoming
North Central (East)	Illinois, Indiana, Michigan, Ohio, Wisconsin
North Central (West)	Iowa, Kansas, Minnesota, Missouri, Nebraska, North Dakota, South Dakota
Northeast	Connecticut, Delaware, Maine, Massachusetts, New Hampshire, New Jersey, New York, Pennsylvania, Rhode Island, Vermont
Pacific	Alaska, California, Hawaii, Guam, Nevada, Oregon, Washington
South (East)	District of Columbia, Florida, Georgia, Kentucky, Maryland, North Carolina, Puerto Rico, South Carolina, Tennessee, Virgin Islands, Virginia, West Virginia
South (West)	Alabama, Arkansas, Louisiana, Mississippi, Oklahoma, Texas



For Bankruptcies Filed Between 12/01/2020 and 12/31/2020

COURT	CH 7	CH 11	CH 12	CH 13	TOTAL
DISTRICT OF ALASKA	30	1		5	36
MIDDLE DISTRICT OF ALABAMA	82	2		292	376
NORTHERN DISTRICT OF ALABAMA	316	2		317	635
SOUTHERN DISTRICT OF ALABAMA	71	1		163	235
EASTERN DISTRICT OF ARKANSAS	164		2	126	292
WESTERN DISTRICT OF ARKANSAS	88			71	159
DISTRICT OF ARIZONA	727	3		121	851
CENTRAL DISTRICT OF CALIFORNIA	1,504	19		141	1,664
EASTERN DISTRICT OF CALIFORNIA	506	6	1	65	578
NORTHERN DISTRICT OF CALIFORNIA	281	7	1	83	372
SOUTHERN DISTRICT OF CALIFORNIA	383	5	1	27	416
DISTRICT OF COLORADO	462	4	2	84	552
DISTRICT OF CONNECTICUT	240	2		22	264
DISTRICT OF WASHINGTON, D.C.	29	6		7	42
DISTRICT OF DELAWARE	76	77		21	174
MIDDLE DISTRICT OF FLORIDA	1,129	20		241	1,390
NORTHERN DISTRICT OF FLORIDA	105			19	124
SOUTHERN DISTRICT OF FLORIDA	667	20		355	1,042
MIDDLE DISTRICT OF GEORGIA	135	1	1	228	365
NORTHERN DISTRICT OF GEORGIA	731	8		545	1,284



For Bankruptcies Filed Between 12/01/2020 and 12/31/2020

COURT	CH 7	CH 11	CH 12	CH 13	TOTAL
SOUTHERN DISTRICT OF GEORGIA	50	1		174	225
DISTRICT OF GUAM	1				1
DISTRICT OF HAWAII	107			25	132
NORTHERN DISTRICT OF IOWA	77			8	85
SOUTHERN DISTRICT OF IOWA	130		1	15	146
DISTRICT OF IDAHO	144	3	1	12	160
CENTRAL DISTRICT OF ILLINOIS	171		1	36	208
NORTHERN DISTRICT OF ILLINOIS	1,056	8		460	1,524
SOUTHERN DISTRICT OF ILLINOIS	87	1		35	123
NORTHERN DISTRICT OF INDIANA	270	2		109	381
SOUTHERN DISTRICT OF INDIANA	401	2		234	637
DISTRICT OF KANSAS	184	3	5	126	318
EASTERN DISTRICT OF KENTUCKY	254	3		89	346
WESTERN DISTRICT OF KENTUCKY	204			146	350
EASTERN DISTRICT OF LOUISIANA	73	2		67	142
MIDDLE DISTRICT OF LOUISIANA	33	6		11	50
WESTERN DISTRICT OF LOUISIANA	103	3		226	332
DISTRICT OF MASSACHUSETTS	193	4		46	243
DISTRICT OF MARYLAND	493	9	1	153	656
DISTRICT OF MAINE	38	3	1	10	52



For Bankruptcies Filed Between 12/01/2020 and 12/31/2020

COURT	CH 7	CH 11	CH 12	CH 13	TOTAL
EASTERN DISTRICT OF MICHIGAN	790	6		213	1,009
WESTERN DISTRICT OF MICHIGAN	205	2		38	245
DISTRICT OF MINNESOTA	346		2	71	419
EASTERN DISTRICT OF MISSOURI	304			132	436
WESTERN DISTRICT OF MISSOURI	210	1	1	130	342
NORTHERN DISTRICT OF MISSISSIPPI	95			109	204
SOUTHERN DISTRICT OF MISSISSIPPI	181			106	287
DISTRICT OF MONTANA	43			5	48
EASTERN DISTRICT OF NORTH CAROLINA	89	6		151	246
MIDDLE DISTRICT OF NORTH CAROLINA	76	1		100	177
WESTERN DISTRICT OF NORTH CAROLINA	75	2		67	144
DISTRICT OF NORTH DAKOTA	38		1	3	42
DISTRICT OF NEBRASKA	181	3		53	237
DISTRICT OF NEW HAMPSHIRE	51			16	67
DISTRICT OF NEW JERSEY	743	8		196	947
DISTRICT OF NEW MEXICO	121	2		11	134
DISTRICT OF NEVADA	571	2		57	630
EASTERN DISTRICT OF NEW YORK	468	13		40	521
NORTHERN DISTRICT OF NEW YORK	241	1		62	304
SOUTHERN DISTRICT OF NEW YORK	314	24		27	365



For Bankruptcies Filed Between 12/01/2020 and 12/31/2020

COURT	CH 7	CH 11	CH 12	CH 13	TOTAL
WESTERN DISTRICT OF NEW YORK	136			34	170
NORTHERN DISTRICT OF OHIO	730	2		125	857
SOUTHERN DISTRICT OF OHIO	528	2		189	719
EASTERN DISTRICT OF OKLAHOMA	64			1	65
NORTHERN DISTRICT OF OKLAHOMA	115	1		5	121
WESTERN DISTRICT OF OKLAHOMA	225	1		30	256
DISTRICT OF OREGON	345	1	1	58	405
EASTERN DISTRICT OF PENNSYLVANIA	187	4		119	310
MIDDLE DISTRICT OF PENNSYLVANIA	159	2		71	232
WESTERN DISTRICT OF PENNSYLVANIA	228	2		67	297
DISTRICT OF PUERTO RICO	194	2		257	453
DISTRICT OF RHODE ISLAND	66			15	81
DISTRICT OF SOUTH CAROLINA	141	2		148	291
DISTRICT OF SOUTH DAKOTA	43	1	2	5	51
EASTERN DISTRICT OF TENNESSEE	307	3	1	205	516
MIDDLE DISTRICT OF TENNESSEE	188	5	1	157	351
WESTERN DISTRICT OF TENNESSEE	123			342	465
EASTERN DISTRICT OF TEXAS	177	9		123	309
NORTHERN DISTRICT OF TEXAS	420	13		205	638
SOUTHERN DISTRICT OF TEXAS	278	59		124	461



For Bankruptcies Filed Between 12/01/2020 and 12/31/2020

COURT	CH 7	CH 11	CH 12	CH 13	TOTAL
WESTERN DISTRICT OF TEXAS	301	2		77	380
DISTRICT OF UTAH	327	1		168	496
EASTERN DISTRICT OF VIRGINIA	540	5		278	823
WESTERN DISTRICT OF VIRGINIA	150	1		84	235
DISTRICT OF THE VIRGIN ISLANDS				1	1
DISTRICT OF VERMONT	11		1	4	16
EASTERN DISTRICT OF WASHINGTON	112	1		29	142
WESTERN DISTRICT OF WASHINGTON	326	9		75	410
EASTERN DISTRICT OF WISCONSIN	379	3	1	147	530
WESTERN DISTRICT OF WISCONSIN	188	2	4	35	229
NORTHERN DISTRICT OF WEST VIRGINIA	46	1		3	50
SOUTHERN DISTRICT OF WEST VIRGINIA	82			10	92
DISTRICT OF WYOMING	39			3	42

ABOUT US



AIS is a global process and software engineering company committed to delivering high-quality solutions, on time and at a great value. We offer strategic sourcing alternatives to help organizations manage economic uncertainties, regulatory pressures and market difficulties.

Utilizing our industry and operations expertise, we provide a complete suite of services across a variety of business processes and platforms. We specialize in identifying waste and inefficiency in existing programs and utilize a lean approach to reengineer processes and deploy technology to improve performance and controls while reducing costs.

Our core competencies include: Data & Predictive Analytics, Software & Technology, Account Services, Legal Support Services and Business Process Services.

Banks, credit card issuers, auto and mortgage financers, healthcare and telecom all rely on AIS for guidance.

All rights reserved. AIS LP warrants that it employs all reasonable endeavours to ensure that the supplied statistical reports are substantially complete and free of errors or defects. The user acknowledges that all information contained herein is derived from public record data and from time to time, errors may occur. AIS InSight is a proprietary analytical report produced monthly by AIS. The supplied information will not be disclosed, recompiled, sold or traded, in whole or in part, to third parties unless prior written consent is obtained. AIS LP assumes no responsibility or liability for any decisions made as a result of using this report.

