

AIS Insight Report

2020 | 9th Issue | August Data



TABLE OF CONTENTS

| Bankruptcy Statistics Snapshot | 2 |
|---------------------------------------|---|
| Bankruptcy Filings by Region - Charts | 3 |
| Bankruptcy Filings by Court – Table | 4 |
| | |



BANKRUPTCY EVENT TRACKING is driven by the latest bankruptcy technology, automating docket review processes and serving as a practical alternative to other products in the market.

- Notifies clients of bankruptcy filings
- Monitors case dockets
- Pushes critical docket activities into client-customized work queues so the appropriate personnel can take immediate action
- Ability to conduct case searches and view court documents



AIS Insight is a

proprietary report created by
AIS using data derived solely
from information obtained from
the Federal Bankruptcy Court
System and the latest in
bankruptcy analytical tools.

AIS

Driving Business Process Performance.
www.americaninfosource.com
877.247.7253 • Houston, Texas

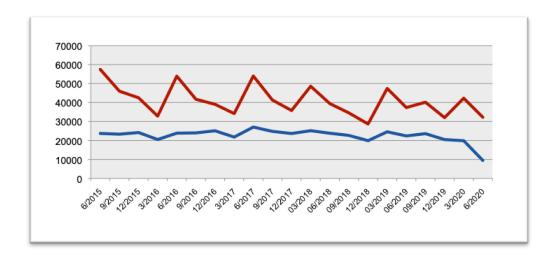
AIS InSight | August 2020 Pg. 1



BANKRUPTCY STATISTICS SNAPSHOT

August 2020

| Total Bankruptcies Filed | 39,349 | Total Bankruptcies Filed last 12 months | 618,373 |
|--|---------|---|---------|
| Chapter 13 | 9,631 | Total Bankruptcies Filed Prev. Month | 42,873 |
| Chapter 7 | 29,083 | Total Bankruptcies Filed Prev. Year (same month) | 66,492 |
| Increase from Previous Month | -8.22% | Increased Bankruptcies from Prev. Month Total | -3,524 |
| Increase from Previous Year (same month) | -40.82% | Increased Bankruptcies from prev. Year Total (same month) | -27,143 |



About this chart

This chart shows Ch7 & Ch13

bankruptcies filed over a

five-year period

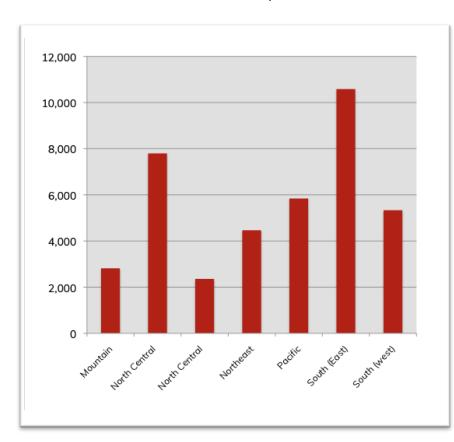
Source: AIS Internal Statistics

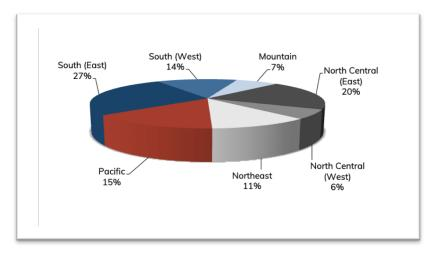
AIS InSight | August 2020



BANKRUPTCY FILINGS BY REGION

For Bankruptcies Filed Between 08/1/2020 and 08/31/2020





About these charts

| REGION | STATES |
|----------------------|---|
| Mountain | Arizona, Colorado, Idaho, Montana, New Mexico, Utah, Wyoming |
| North Central (East) | Illinois, Indiana, Michigan, Ohio, Wisconsin |
| North Central (West) | Iowa, Kansas, Minnesota, Missouri, Nebraska, North Dakota, South Dakota |
| Northeast | Connecticut, Delaware, Maine, Massachusetts, New Hampshire, New Jersey, New York, Pennsylvania, Rhode Island, Vermont |
| Pacific | Alaska, California, Hawaii, Guam, Nevada, Oregon, Washington |
| South (East) | District of Columbia, Florida, Georgia, Kentucky, Maryland, North Carolina, Puerto Rico, South Carolina, Tennessee, Virgin Islands, Virginia, West Virginia |
| South (West) | Alabama, Arkansas, Louisiana, Mississippi, Oklahoma, Texas |

AIS InSight | August 2020



For Bankruptcies Filed Between 08/1/2020 and 08/31/2020

| COURT | CH 7 | CH 11 | CH 12 | CH 13 | TOTAL |
|---------------------------------|-------|-------|-------|-------|-------|
| DISTRICT OF ALASKA | 18 | | | 2 | 20 |
| MIDDLE DISTRICT OF ALABAMA | 81 | 1 | | 274 | 356 |
| NORTHERN DISTRICT OF ALABAMA | 373 | 2 | | 266 | 641 |
| SOUTHERN DISTRICT OF ALABAMA | 76 | 3 | | 146 | 225 |
| EASTERN DISTRICT OF ARKANSAS | 156 | | | 127 | 283 |
| WESTERN DISTRICT OF ARKANSAS | 114 | 3 | 2 | 74 | 193 |
| DISTRICT OF ARIZONA | 936 | 8 | | 117 | 1,061 |
| CENTRAL DISTRICT OF CALIFORNIA | 2,078 | 37 | 1 | 231 | 2,347 |
| EASTERN DISTRICT OF CALIFORNIA | 706 | 7 | | 121 | 834 |
| NORTHERN DISTRICT OF CALIFORNIA | 287 | 5 | | 97 | 389 |
| SOUTHERN DISTRICT OF CALIFORNIA | 458 | 4 | | 28 | 490 |
| DISTRICT OF COLORADO | 532 | 5 | | 108 | 645 |
| DISTRICT OF CONNECTICUT | 221 | | | 19 | 240 |
| DISTRICT OF WASHINGTON, D.C. | 36 | | | 2 | 38 |
| DISTRICT OF DELAWARE | 64 | 57 | | 29 | 150 |
| MIDDLE DISTRICT OF FLORIDA | 1,371 | 25 | 2 | 248 | 1,646 |
| NORTHERN DISTRICT OF FLORIDA | 106 | 3 | | 10 | 119 |
| SOUTHERN DISTRICT OF FLORIDA | 787 | 12 | | 328 | 1,127 |
| MIDDLE DISTRICT OF GEORGIA | 138 | | 1 | 219 | 358 |
| NORTHERN DISTRICT OF GEORGIA | 744 | 17 | | 493 | 1,254 |



For Bankruptcies Filed Between 08/1/2020 and 08/31/2020

| COURT | CH 7 | CH 11 | CH 12 | CH 13 | TOTAL |
|-------------------------------|-------|-------|-------|-------|-------|
| SOUTHERN DISTRICT OF GEORGIA | 62 | 1 | 2 | 193 | 258 |
| DISTRICT OF GUAM | | | | | |
| DISTRICT OF HAWAII | 73 | | | 32 | 105 |
| NORTHERN DISTRICT OF IOWA | 68 | | | 6 | 74 |
| SOUTHERN DISTRICT OF IOWA | 160 | | | 17 | 177 |
| DISTRICT OF IDAHO | 180 | 1 | 1 | 15 | 197 |
| CENTRAL DISTRICT OF ILLINOIS | 221 | | 1 | 31 | 253 |
| NORTHERN DISTRICT OF ILLINOIS | 1,300 | 8 | | 363 | 1,671 |
| SOUTHERN DISTRICT OF ILLINOIS | 108 | | 2 | 44 | 154 |
| NORTHERN DISTRICT OF INDIANA | 398 | | | 106 | 504 |
| SOUTHERN DISTRICT OF INDIANA | 573 | 4 | | 229 | 806 |
| DISTRICT OF KANSAS | 233 | 1 | 3 | 119 | 356 |
| EASTERN DISTRICT OF KENTUCKY | 302 | 2 | | 111 | 415 |
| WESTERN DISTRICT OF KENTUCKY | 264 | 1 | | 133 | 398 |
| EASTERN DISTRICT OF LOUISIANA | 75 | 6 | | 78 | 159 |
| MIDDLE DISTRICT OF LOUISIANA | 51 | 1 | | 14 | 66 |
| WESTERN DISTRICT OF LOUISIANA | 109 | 1 | | 198 | 308 |
| DISTRICT OF MASSACHUSETTS | 228 | 3 | | 34 | 265 |
| DISTRICT OF MARYLAND | 682 | 11 | | 145 | 838 |
| DISTRICT OF MAINE | 65 | 1 | | 9 | 75 |



For Bankruptcies Filed Between 08/1/2020 and 08/31/2020

| COURT | CH 7 | CH 11 | CH 12 | CH 13 | TOTAL |
|------------------------------------|-------|-------|-------|-------|-------|
| EASTERN DISTRICT OF MICHIGAN | 1,031 | 3 | | 197 | 1,231 |
| WESTERN DISTRICT OF MICHIGAN | 273 | 5 | 1 | 50 | 329 |
| DISTRICT OF MINNESOTA | 373 | 3 | 4 | 84 | 464 |
| EASTERN DISTRICT OF MISSOURI | 362 | 4 | | 155 | 521 |
| WESTERN DISTRICT OF MISSOURI | 275 | 2 | | 131 | 408 |
| NORTHERN DISTRICT OF MISSISSIPPI | 125 | 2 | | 101 | 228 |
| SOUTHERN DISTRICT OF MISSISSIPPI | 207 | 1 | | 111 | 319 |
| DISTRICT OF MONTANA | 55 | | 1 | 7 | 63 |
| EASTERN DISTRICT OF NORTH CAROLINA | 120 | 6 | | 141 | 267 |
| MIDDLE DISTRICT OF NORTH CAROLINA | 69 | 1 | | 79 | 149 |
| WESTERN DISTRICT OF NORTH CAROLINA | 95 | 6 | | 56 | 157 |
| DISTRICT OF NORTH DAKOTA | 33 | 1 | 1 | 4 | 39 |
| DISTRICT OF NEBRASKA | 180 | | 2 | 61 | 243 |
| DISTRICT OF NEW HAMPSHIRE | 61 | 1 | 1 | 13 | 76 |
| DISTRICT OF NEW JERSEY | 800 | 9 | | 182 | 991 |
| DISTRICT OF NEW MEXICO | 147 | | | 14 | 161 |
| DISTRICT OF NEVADA | 592 | 5 | | 64 | 661 |
| EASTERN DISTRICT OF NEW YORK | 555 | 12 | | 33 | 600 |
| NORTHERN DISTRICT OF NEW YORK | 240 | 2 | | 49 | 291 |
| SOUTHERN DISTRICT OF NEW YORK | 366 | 47 | | 27 | 440 |



For Bankruptcies Filed Between 08/1/2020 and 08/31/2020

| COURT | CH 7 | CH 11 | CH 12 | CH 13 | TOTAL |
|----------------------------------|------|-------|-------|-------|-------|
| WESTERN DISTRICT OF NEW YORK | 186 | 1 | | 25 | 212 |
| NORTHERN DISTRICT OF OHIO | 955 | 3 | | 126 | 1,084 |
| SOUTHERN DISTRICT OF OHIO | 671 | 2 | 3 | 187 | 863 |
| EASTERN DISTRICT OF OKLAHOMA | 94 | | 1 | 4 | 99 |
| NORTHERN DISTRICT OF OKLAHOMA | 132 | 1 | | 14 | 147 |
| WESTERN DISTRICT OF OKLAHOMA | 285 | 2 | | 48 | 335 |
| DISTRICT OF OREGON | 360 | 2 | | 60 | 422 |
| EASTERN DISTRICT OF PENNSYLVANIA | 225 | 4 | | 92 | 321 |
| MIDDLE DISTRICT OF PENNSYLVANIA | 200 | 2 | | 74 | 276 |
| WESTERN DISTRICT OF PENNSYLVANIA | 308 | 2 | | 81 | 391 |
| DISTRICT OF PUERTO RICO | 216 | 5 | | 200 | 421 |
| DISTRICT OF RHODE ISLAND | 90 | | | 9 | 99 |
| DISTRICT OF SOUTH CAROLINA | 167 | 2 | | 129 | 298 |
| DISTRICT OF SOUTH DAKOTA | 72 | | | 5 | 77 |
| EASTERN DISTRICT OF TENNESSEE | 402 | 2 | 1 | 186 | 591 |
| MIDDLE DISTRICT OF TENNESSEE | 253 | 4 | | 142 | 399 |
| WESTERN DISTRICT OF TENNESSEE | 167 | 1 | | 385 | 553 |
| EASTERN DISTRICT OF TEXAS | 189 | 7 | | 126 | 322 |
| NORTHERN DISTRICT OF TEXAS | 394 | 7 | | 193 | 594 |
| SOUTHERN DISTRICT OF TEXAS | 292 | 162 | | 132 | 586 |



For Bankruptcies Filed Between 08/1/2020 and 08/31/2020

| COURT | CH 7 | CH 11 | CH 12 | CH 13 | TOTAL |
|------------------------------------|------|-------|-------|-------|-------|
| WESTERN DISTRICT OF TEXAS | 353 | 14 | | 106 | 473 |
| DISTRICT OF UTAH | 397 | 1 | | 214 | 612 |
| EASTERN DISTRICT OF VIRGINIA | 622 | 11 | | 259 | 892 |
| WESTERN DISTRICT OF VIRGINIA | 164 | 4 | | 74 | 242 |
| DISTRICT OF THE VIRGIN ISLANDS | | | | | |
| DISTRICT OF VERMONT | 28 | | 5 | 5 | 38 |
| EASTERN DISTRICT OF WASHINGTON | 122 | | | 27 | 149 |
| WESTERN DISTRICT OF WASHINGTON | 338 | 3 | 1 | 81 | 423 |
| EASTERN DISTRICT OF WISCONSIN | 453 | | 2 | 190 | 645 |
| WESTERN DISTRICT OF WISCONSIN | 217 | 3 | 2 | 34 | 256 |
| NORTHERN DISTRICT OF WEST VIRGINIA | 61 | | | 8 | 69 |
| SOUTHERN DISTRICT OF WEST VIRGINIA | 90 | 1 | | 3 | 94 |
| DISTRICT OF WYOMING | 73 | 1 | | 4 | 78 |

AIS InSight | August 2020



2020 AIS Insight

AIS is a technology and process engineering company committed to lowering costs, improving quality and reducing cycle time for our clients. Our software robotics and expert talent manage the day-to-day work so our clients can focus on growing their business. Using a lean Six Sigma approach, our team reviews client processes, eliminates non-value adds, and streamlines productivity. We build and share financial and legal technology to automate and optimize workforce performance. We recruit, train and manage highly-skilled human resources to meet project-based or full-time staffing needs. Our clients have global access to a wide-ranging team of subject matter experts specializing in data/analytics, technology, business process outsourcing, legal support, and loan servicing. We serve a variety of industries including automotive finance, banking, credit card, mortgage, and telecommunications

Contact Information

Product Sales: contactnow@americaninfosource.com

AIS InSight Feedback: insight@americaninfosource.com

Email <u>contactnow@americaninfosource.com</u> today to inquire about our bankruptcy, estates and debt settlement solutions.

Back to Page 1

All rights reserved. AIS LP warrants that it employs all reasonable endeavours to ensure that the supplied statistical reports are substantially complete and free of errors or defects. The user acknowledges that all information contained herein is derived from public record data and from time to time, errors may occur. AIS InSight is a proprietary analytical report produced monthly by AIS. The supplied information will not be disclosed, recompiled, sold or traded, in whole or in part, to third parties unless prior written consent is obtained. AIS LP assumes no responsibility or liability for any decisions made as a result of using this report.

AIS InSight | August 2020 Pg. 9